#### Mulches & Groundcovers for Sustainable Vineyard Floor Management

March 1, 2014

Christina Bavougian UNL Viticulture Program



## Outline

- Introduction
- Research purpose/objectives
- Experimental design
- Summary of results
- Conclusions & recommendations

### Vineyard Floor Management Strategies

#### – Cultivation

• Common in classic wine producing areas

#### Herbicides

- Commonly used under vines and in no-till systems
- Problems include resistant weeds
- Trunk splitting & cold hardiness issues (glyphosate)

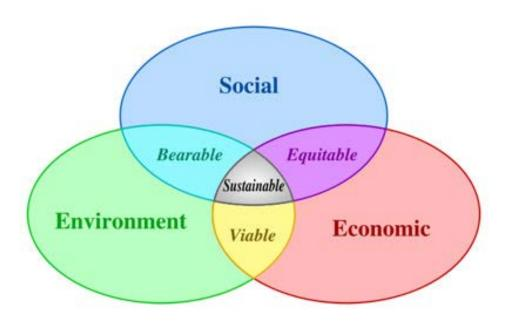
#### – Groundcovers & cover crops

- Protect and improve soil
- Improve vineyard work environment
- Provide habitat for beneficial organisms
- Compete with vines?

#### Mulches

- Prevent weed seed germination
- Reduce evaporation
- Improve soil structure & water infiltration

# Sustainability



• Sustainable systems are environmentally sound, socially equitable, economically viable

### Potential Benefits of Sustainable Vineyard Floor Management

Environmental:

- Less reliance on synthetic chemicals
- Protect and improve soil
- Habitat for beneficial organisms
- Reduce/eliminate problems with glyphosate

Economic:

- Reduce labor requirements (pruning, spraying, shoot positioning, etc.) by manipulating vine vigor
- Spend less \$ on inputs (weed and disease sprays)

Social:

- Better work environment
- Neighbors
- Aesthetic appeal

## Midwest "Grower Standard"

- Perennial sod alleyways
- Weed-free strip under vines

Pros:

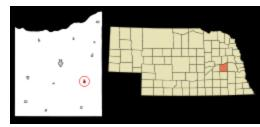
- Permanent groundcover over 85-90% of soil
- Soil conservation
- Bare strip improves airflow

Cons:

- Herbicide issues
- Maintenance of weed-free strip may be unnecessary after vines are established
- Excess vine vigor

## **Research Site & Objectives**

- Fox Run Vines in Brainard, NE
- 'Marquette' vines planted 2007



- Vineyard floor management study
  - Evaluate alternatives to glyphosate under vines
  - Reduce vegetative vigor with groundcovers



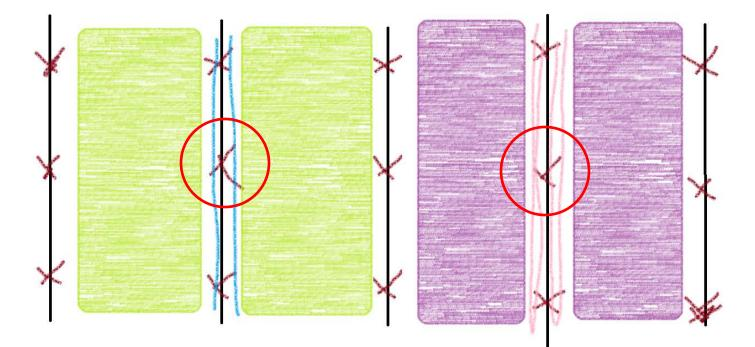
## **Experimental Design**

- 3 alleyway (row middle) treatments:
  - 'Park' Kentucky bluegrass
  - 'Boreal' creeping red fescue
  - Resident vegetation (orchardgrass)
- 5 under-trellis (in-row) treatments:
  - 'Boreal' creeping red fescue
  - 'Dalkeith' subterranean clover non-sprayed control
  - Recycled crushed glass mulch
  - Dried distiller grains (DDGs)
  - Glyphosate (grower control)

## Experimental Design

- 3 x 5 factorial design with ~4 replications
- 3 vines (24 feet) = experimental unit
  Took data/measurements on middle vine
- Alleyway treatments = on both sides of vine rows

#### **Experimental Design**



8' x 10' vine spacing: 8' between vines, 10' between rows

#### Vineyard Map





#### Establishment of Research Plots

- Prepared groundcover plots (glyphosate)
- Seeded groundcovers into standing dead vegetation September, 2010

– Watered 3 times per week

- Reseeded groundcovers (hand-broadcast) -Spring, 2011
  - No watering
- Subterranean clover plots → non-sprayed control
- Crushed glass and DDGs applied in June 2011

## "Novel" Mulching Materials

#### • DDGs

- Co-product of ethanol fermentation process
- Preemergence herbicide
- Contains ~4% nitrogen
- Applied ~1/3 lb per square foot
- 50 pound bag covered 6 vines (48 ft x 3 ft wide)
- Obtained from UNL feed mill
- Crushed glass mulch
  - Municipal recycled glass
  - Mixed colors
  - Applied ~3" thick

## Maintenance of Research Plots

- Glyphosate in-row plots sprayed 2-3 times per season
- In-row groundcover plots mowed once per season
- Alleyways mowed as needed
- DDGs applied twice each season
- Crushed glass reapplied in March, 2013

#### **Research Photos: 2011**







#### **Research Photos: 2011**





#### **Research Photos: 2011**







8 August 2011

### Measurements

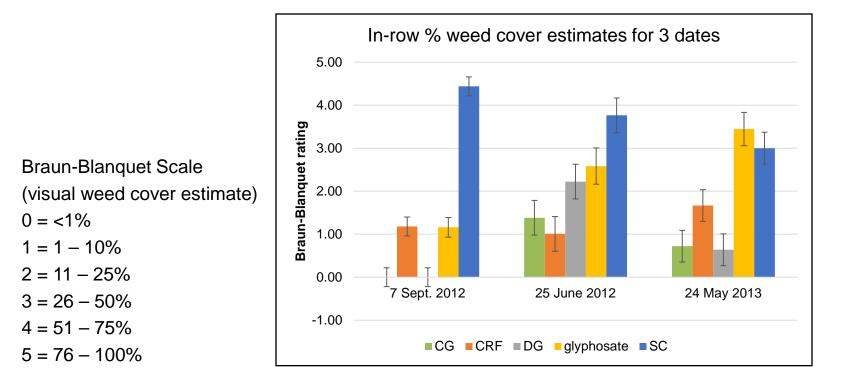
- Weed % cover
- Soil temperature
- Solar radiation
  - Soil surface reflectance, canopy transmittance
- Soil & vine water status
- Vine vigor

- Shoot length, leaf layer number, pruning weight

- Yield & clusters per vine
- Fruit composition
  - Berry size, Brix, pH, TA

#### Weed Cover

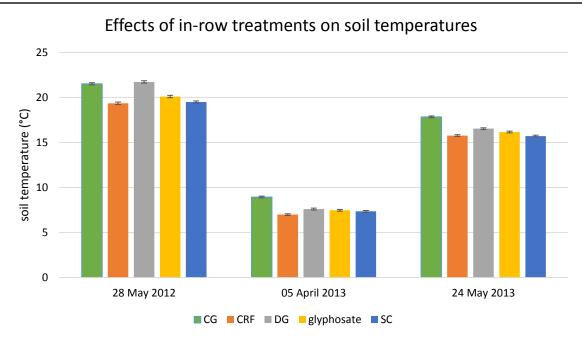
Effects of groundcover and mulch treatments on in-row % weed cover on 3 dates in a SE Nebraska 'Marquette' vineyard. CG and DG had rating of 0 on September 7, 2012. CG = crushed glass; CRF = creeping red fescue; DG = dried distillers' grain; SC = non-sprayed control



## Soil Temperature

 In general, mulches had higher soil temp; groundcovers had lower soil temp (compared to glyphosate)

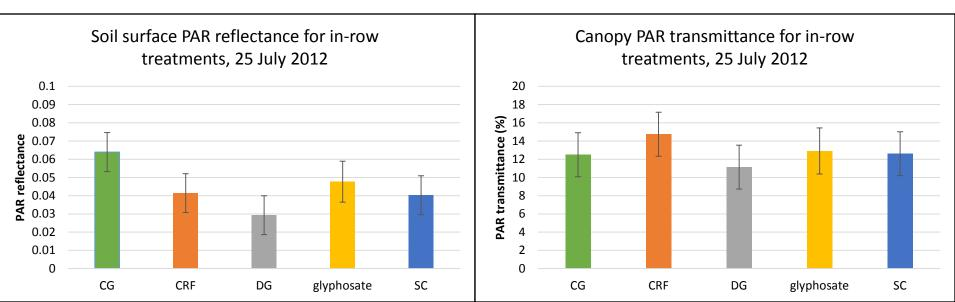
Effects of in-row groundcover and mulch treatments on soil temperatures measured on 3 dates in a SE Nebraska 'Marquette' vineyard. CG = crushed glass mulch; CRF = creeping red fescue; DG = distillers' grain; SC = non-sprayed control



#### Reflectance & Transmittance

• No significant differences at time of measurement (July 25, 2012).

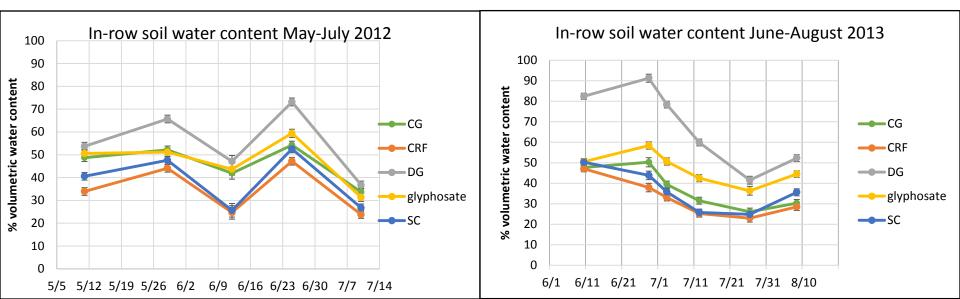
Effects of in-row groundcover and mulch treatments on soil surface reflectance and canopy PAR (photosynthetically active radiation) transmittance in a SE Nebraska 'Marquette' vineyard. CG = crushed glass mulch; CRF = creeping red fescue; DG = distillers' grain; SC = non-sprayed control



## Soil Water Content

- Alleyway treatment effects
  - BG < (CRF = control) for all dates in 2013 and 2 dates in 2012
- In-row treatment effects
  - DG conserved water; CG decreased soil moisture in 2013
  - CRF and SC decreased soil water on most dates

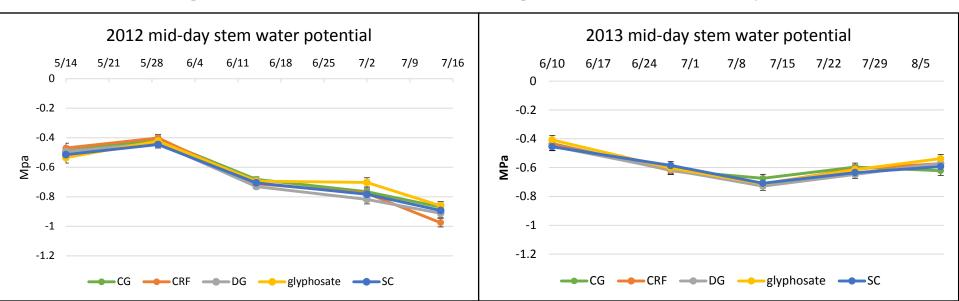
Effects of in-row mulch and groundcover treatments on soil water content in a SE Nebraska 'Marquette' vineyard, 2012 and 2013. CG = crushed glass mulch; CRF = creeping red fescue; DG = distillers' grain; SC = non-sprayed control



#### Vine Water Potential

Not affected by alleyway or in-row treatments

Mid-day stem  $\Psi$  was not affected by in-row groundcover and mulch treatments ( $\alpha$ =.05) in a SE Nebraska 'Marquette' vineyard. CG = crushed glass mulch; CRF = creeping red fescue; DG = distillers' grain; SC = non-sprayed control



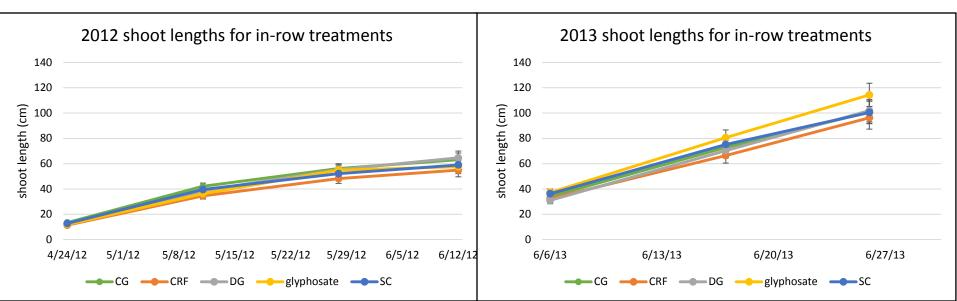
## Vine Vigor

- Shoot length measurements
  - Marked 2 shoots per plant
  - Measured biweekly during shoot expansion
- Point quadrat canopy analysis
  - 3 transects per plant at veraison 2012 & 2013
  - Data used to compute leaf layer number (LLN)
  - Measures canopy density
- Dormant pruning weight
  March 2012 & 2013

## Shoot Length

Not affected by alleyway or in-row treatments

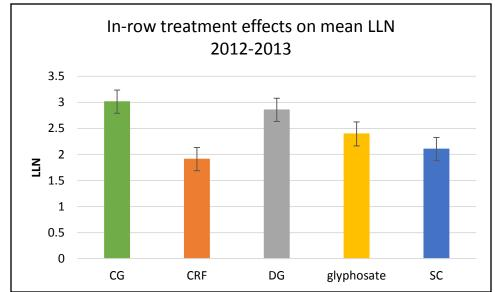
Shoot lengths of 'Marquette' grapevines measured in 2012 and 2013 in southeast Nebraska. Vineyard floor treatment effects were not significant at  $\alpha$ =0.05. CG = crushed glass; CRF = creeping red fescue; DG = distillers' grain; SC = non-sprayed control



## Leaf Layer Number

- Not affected by alleyway treatment
- In-row treatment effects:
  - Generally, mulches > groundcovers
  - CG = only treatment that differed from glyphosate

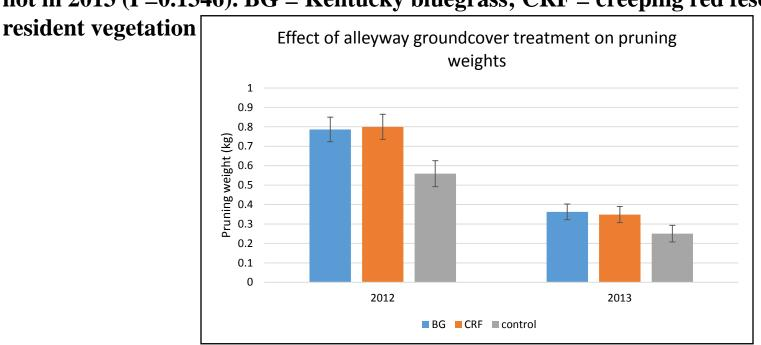
Effects of in-row groundcover and mulch treatments on mean leaf layer number (LLN) in a SE Nebraska 'Marquette' vineyard, 2012-2013. CG = crushed glass mulch; CRF = creeping red fescue; DG = distillers' grain; SC = non-sprayed control



## Pruning Weight

- In-row treatments did not affect pruning weights.
- Pruning weights affected by alleyway treatment in 2012 only

Effect of alleyway groundcover treatment on pruning weights for 'Marquette' grapevines in a SE Nebraska vineyard. Main effect of alleyway was statistically significant in 2012 but not in 2013 (P=0.1346). BG = Kentucky bluegrass; CRF = creeping red fescue; control =



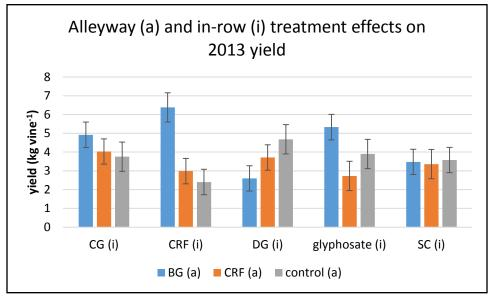
## Yield 2012

- Harvested August 3, 2012
- Yield and cluster counts not affected by treatments
  - Average yield 7.9 kg/vine
  - Average 112 clusters/vine

## Yield 2013

- Harvested September 7, 2013
- Cluster counts not affected by treatments
  - Average 112 clusters/vine
- Alleyway and in-row treatment interaction for yield (anomaly?)

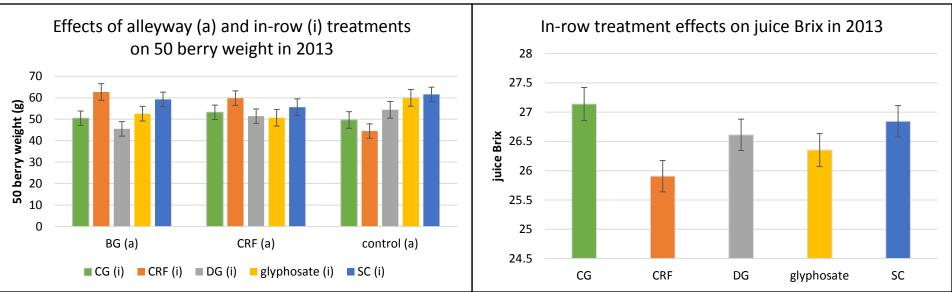
Effects of alleyway and in-row treatments on 'Marquette' yield in a SE Nebraska vineyard, 2013. BG = Kentucky bluegrass; CRF = creeping red fescue; control = resident vegetation; CG = crushed glass mulch; DG = distillers' grain; SC = non-sprayed control



### Fruit Composition: Berry Weight & Brix

• Treatment differences for berry weight and Brix in 2013 but not 2012

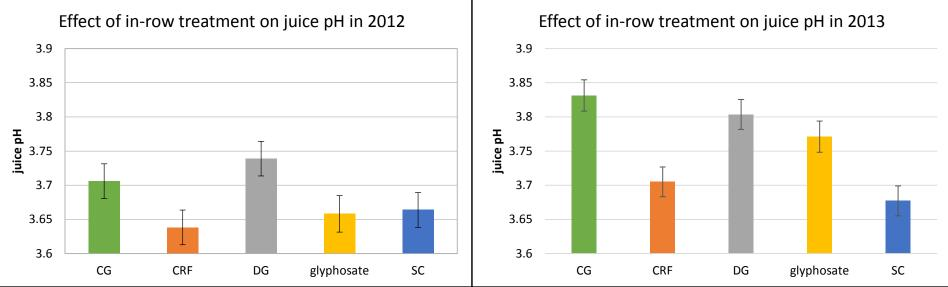
Effects of vineyard floor treatments on berry weight and Brix of 'Marquette' from a SE Nebraska vineyard, 2013. BG = Kentucky bluegrass; CRF = creeping red fescue; control = resident vegetation; CG = crushed glass mulch; DG = distillers' grain; SC = non-sprayed control



## Fruit Composition: pH & TA

- pH was affected by in-row treatment
  - In general, mulches > groundcovers
  - DG > glyphosate in 2012
  - CG > glyphosate; CRF and SC < glyphosate in 2013
- None of the treatments affected TA
  - 2012 average TA = 1.04%
  - 2013 average TA = 0.77%

Effect of in-row treatments on 'Marquette' juice pH from a SE Nebraska vineyard, 2012 and 2013. CG = crushed glass mulch; CRF = creeping red fescue; DG = distillers' grain; SC = non-sprayed control



## Summary: Alleyway Treatment Effects

- Affected soil moisture (BG < CRF and control) but NOT vine water potential
- Affected pruning weight in 2012 (BG and CRF > control) but NOT LLN or shoot length
- Did not conclusively affect yield, berry weight
- Did not affect fruit composition

### Summary: In-row Treatment Effects

- CG, CRF, and DG controlled weeds
- Mulches increased soil temp (especially CG) while groundcovers decreased soil temp (especially CRF)
- Affected soil moisture but NOT vine water potential
- Affected LLN (CG had higher LLN than glyphosate) but not shoot length or pruning weight

#### Summary: In-row Treatment Effects

- No consistent effects on yield, cluster number, or berry weight
- CG had higher juice Brix than glyphosate in 2013
- Mulch treatments had higher juice pH than groundcovers, although effects were inconsistent compared to glyphosate
- No treatment effects on TA

#### Distillers' Grain: Conclusions

- Potentially inexpensive; relatively easy to transport & apply
- Application timing is key
- Acceptable weed control with multiple applications
- Could be useful in newly established vineyards or low-fertility sites, especially near ethanol distillery or feed mill

#### Crushed Glass: Conclusions

- Relatively expensive and difficult to transport
  - \$50/55 gallon barrel covers ~50 feet of row (\$8/vine)
- Acceptable weed control lasted 2 seasons
- Impractical unless vineyard is near a crushing facility and source of waste glass

#### Glyphosate: Conclusions

- Good weed control
- Inexpensive, easy to apply
- Multiple applications necessary each season
- Potential problems:
  - Herbicide resistant weeds
  - Trunk splitting/cold injury due to overspray

#### Creeping Red Fescue: Conclusions

- Inexpensive seed
- Rapid establishment & good soil coverage
- Low maintenance (mow once/season)
- Consistent weed control (<10% weeds)</li>
- Aesthetically pleasing
- Continuous vineyard floor coverage is a viable option for many Midwest growers

#### Non-sprayed Control: Conclusions

- No cost to establish
- Good soil coverage
- Low maintenance (mow once/season)
- Unkempt appearance
- Results of this research suggest yield, fruit quality, and vine balance were not negatively affected by in-row weeds

### Recommendations

- Depend on management goals and vineyard site!
  - Conserve water?
  - Low maintenance?
  - Reduce vegetative vigor?
- In-row mulches could be a good solution for new vineyards
- In-row groundcovers performed well in this study, but should not be used until AFTER VINES ARE ESTABLISHED

## Thank you!!!

- Paul Read
- Chuck Francis, Roch Gaussoin, Tim Arkebauer, Betty Walter-Shea
- Steve Gamet, Ben Loseke, Vivian Shi (UNL Viticulture Program)
- Bailey family & Fox Run Farms